
## Project #1:

# **Stitched Comfort Scarf**

Knitting level: Beginner





This scarf project offers a quick completion, perfect for knitters ready to move beyond the basics. With a unique texture, this project will enhance your knitting repertoire and make a stylish accessory **ideal for cooler weather**.

Ready to tackle this new challenge? Gather your materials, and let's create a scarf that warms and impresses!

Please note that the yarn color in the instructional photos may vary from the color in your box.

And remember, you can always access your digital pattern with a **quick scan of the QR code!** 



## Materials:

- · Two skeins of Woolen Caress varn
- · US 6 (4mm) straight needles
- · Scissors
- · Stitch marker

## Terms and abbreviations used:

- · K knit
- · P purl
- $\cdot$  SL slip
- · St stitch · Sts stitches
- · KFB knit front and back in the same st
- · K2tog knit 2 sts together


Cast on 6sts.

#### \*Rows 1 - 7

K3, put the yarn in front of the needle, sl next 3sts, turn the project around. (images 1, 2, 3)








Attach the stitch marker on the project to mark the right side. (image 4)

#### Row 8

K2, kfb, put the yarn in front of the needle, sI next 3sts (you will have 7sts in total). (images 5, 6)



#### **Row 24**

K4, kfb, put the yarn in front of theneedle, sl next 3sts (9sts in total). (image 8)

#### **Rows 25 - 31**

K6, put the yarn in front of the needle, sl next 3sts

#### **Row 32**

K5, kfb, put the yarn in front of the needle, sl next 3sts (10sts in total).

## **Rows 33 - 39**

K7, put the yarn in front of the needle, sl next 3sts.

#### **Row 40**

K6, kfb, put the yarn in front of the needle, sl next 3sts (11sts in total).

#### **Rows 41 - 47**

K8, put the yarn in front of the needle, sl next 3sts.

#### **Row 48**

K7, kfb, put the yarn in front of the needle, sl next 3sts (12sts in total).

## **Rows 49 - 55**

K9, put the yarn in front of the needle, sl next 3sts.

#### **Row 56**

K8, kfb, put the yarn in front of the needle, sI next 3sts (13sts in total).

## **Rows 57 - 63**



K10, put the yarn in front of the needle, sl next 3sts.

#### **Row 64**

K9, kfb, put the yarn in front of the needle, sl next 3sts (14sts in total).

#### **Rows 65 - 71**

K11, put the yarn in front of the needle, sl next 3sts

#### **Row 72**

K10, kfb, put the yarn in front of the needle, sI next 3sts (15sts in total).

## **Rows 73 - 79**

K12, put the yarn in front of the needle, sl next 3sts

#### **Row 80**

K11, kfb, put the yarn in front of the needle, sl next 3sts (16sts in total).

#### **Rows 81 - 87**

K13, put the yarn in front of the needle, sl next 3sts

#### **Row 88**

K12, kfb, put the yarn in front of the needle, sI next 3sts (17sts in total).

#### **Rows 89 - 95**

K14, put the yarn in front of the needle, sl next 3sts.

## **Row 96**

K13, kfb, put the yarn in front of the needle, sl next 3sts (18sts in total).

#### **Rows 97 - 103**

K15, put the yarn in front of the needle, sl next 3sts

#### **Row 104**

K14, kfb, put the yarn in front of the needle, sI next 3sts (19sts in total).

#### **Rows 105 - 111**

K16, put the yarn in front of the needle, sl next 3sts.

#### **Row 112**

K15, kfb, put the yarn in front of the needle, sl next 3sts (20sts in total).

## Rows 113 - 119

K17, put the yarn in front of the needle, sl next 3sts

#### **Row 120**

K16, kfb, put the yarn in front of the needle, sl next 3sts (21sts in total).

#### **Rows 121 - 127**

K18, put the yarn in front of the needle, sl next 3sts.

## **Row 128**

K17, kfb, put the yarn in front of the needle, sI next 3sts (22sts in total).

#### **Rows 129 - 135**

K19, put the yarn in front of the needle, sl next 3sts

#### **Row 136**

K18, kfb, put the yarn in front of the needle, sl next 3sts (23sts in total).

#### **Rows 137 - 143**

K20, put the yarn in front of the needle, sl next 3sts.

#### **Row 144**

K19, kfb, put the yarn in front of the needle, sI next 3sts (24sts in total).

#### **Rows 145 - 151**

K21, put the yarn in front of the needle, sl next 3sts.

## **Row 152**

K20, kfb, put the yarn in front of the needle, sI next 3sts (25sts in total).

#### Rows 153 - 159

K22, put the yarn in front of the needle, sl next 3sts.

#### **Row 160**

K21, kfb, put the yarn in front of the needle, sI next 3sts (26sts in total).

#### **Rows 161 - 167**

K23, put the yarn in front of the needle, sl next 3sts

#### **Row 168**

K22, kfb, put the yarn in front of the needle, sI next 3sts (27sts in total).

#### **Rows 169 - 175**

K24, put the yarn in front of the needle, sl next 3sts.

## **Row 176**

K23, kfb, put the yarn in front of the needle, sI next 3sts (28sts in total).

#### **Rows 177 - 183**

K25, put the yarn in front of the needle, sl next 3sts

## **Row 184**

K24, kfb, put the yarn in front of the needle, sI next 3sts (29sts in total).

## Rows 185 - 191

K26, put the yarn in front of the needle, sl next 3sts.

#### **Row 192**

K25, kfb, put the yarn in front of the needle, sI next 3sts (30ts in total).

## **Rows 193 - 216**

K27, put the yarn in front of the needle, sl next 3sts. (image 9)



## Row 217 (start to decrease the sts from the side of increased sts)

K2, k2tog, k23, put the yarn in front of the needle, sI next 3sts (29sts in total). (images 10, 11)





#### Rows 218 - 224

K26, put the yarn in front of the needle, sl next 3sts.

## **Row 225**

K2, k2tog, k22, put the yarn in front of the needle, sI next 3sts (28sts in total).

#### Rows 226 - 232

K25, put the yarn in front of the needle, sl next 3sts.

## **Row 233**

K2, k2tog, k21, put the yarn in front of the needle, sI next 3sts (27sts in total).

#### Rows 234 - 240

K24, put the yarn in front of the needle, sl next 3sts.

## **Row 241**

K2, k2tog, k20, put the yarn in front of the needle, sI next 3sts (26sts in total).

#### **Rows 242 - 248**

K23, put the yarn in front of the needle, sl next 3sts.

#### **Row 249**

K2, k2tog, k19, put the yarn in front of the needle, sI next 3sts (25sts in total).

#### Rows 250 - 256

K22, put the yarn in front of the needle, sl next 3sts.

## **Row 257**

K2, k2tog, k18, put the yarn in front of the needle, sl next 3sts (24sts in total). (image 12)

#### **Rows 258 - 264**

K21, put the yarn in front of the needle, sl next 3sts.

#### **Row 265**

K2, k2tog, k17, put the yarn in front of the needle, sI next 3sts (23sts in total).



#### **Rows 266 - 272**

K20, put the yarn in front of the needle, sl next 3sts.

## **Row 273**

K2, k2tog, k16, put the yarn in front of the needle, sI next 3sts (22sts in total).

#### **Rows 274 - 280**

K19, put the yarn in front of the needle, sl next 3sts.

#### **Row 281**

K2, k2tog, k15, put the yarn in front of the needle, sI next 3sts (21sts in total).

#### **Rows 282 - 288**

K18, put the yarn in front of the needle, sl next 3sts.

## **Row 289**

K2, k2tog, k14, put the yarn in front of the needle, sI next 3sts (20sts in total).

## Rows 290 - 296

K17, put the yarn in front of the needle, sl next 3sts.

#### **Row 297**

K2, K2tog, k13, put the yarn in front of the needle, sI next 3sts (19sts in total).

## Rows 298 - 304

K16, put the yarn in front of the needle, sl next 3sts.

#### **Row 305**

K2, k2tog, k12, put the yarn in front of the needle, sI next 3sts (18sts in total).

#### Rows 306 - 312

K15, put the yarn in front of the needle, sl

#### **Row 313**

K2, k2tog, k11, put the yarn in front of the needle. sl next 3sts (17sts in total).

#### Rows 314 - 320

K14, put the yarn in front of the needle, sl next 3sts.

## **Row 321**

K2, k2tog, k10, put the yarn in front of the needle, sI next 3sts (16sts in total).

#### **Rows 322 - 328**

K13, put the yarn in front of the needle, sl next 3sts.

#### **Row 329**

K2, k2tog, k9, put the yarn in front of the needle, sI next 3sts (15sts in total). Rows 330 - 336

K12, put the yarn in front of the needle, sl next 3sts.

#### **Row 337**

K2, k2tog, k8, put the yarn in front of the needle, sI next 3sts (14sts in total).

#### **Rows 338 - 344**

K11, put the yarn in front of the needle, sl next 3sts.

#### **Row 345**

K2, k2tog, k7, put the yarn in front of the needle, sI next 3sts (13sts in total).

#### Rows 346 - 352

K10, put the yarn in front of the needle, sl next 3sts

#### **Row 353**

K2, k2tog, k6, put the yarn in front of the needle, sI next 3sts (12sts in total).

## Rows 354 - 360

K9, put the yarn in front of the needle, sl next 3sts.

#### **Row 361**

K2, k2tog, k5, put the yarn in front of the needle, sI next 3sts (11sts in total).

#### **Rows 362 - 368**

K8, put the yarn in front of the needle, sl next 3sts

## **Row 369**

K2, k2tog, k4, put the yarn in front of the needle, sI next 3sts (10sts in total).

#### Rows 370 - 376

K7, put the yarn in front of the needle, sl next 3sts.

#### **Row 378**

K2, k2tog, k3, put the yarn in front of the needle, sI next 3sts (9sts in total).

#### Rows 379 - 385

K6, put the yarn in front of the needle, sl next 3sts.

#### **Row 386**

K2, k2tog, k2, put the yarn in front of the needle, sI next 3sts (8sts in total).

#### **Rows 387 - 393**

K5, put the yarn in front of the needle, sl next 3sts.

## **Row 394**

K2, k2tog, k1, put the yarn in front of the needle, sl next 3sts (7sts in total). (image 13)

## Rows 395 - 401

K4, put the yarn in front of the needle, sl next 3sts.

## **Row 402**

K2, k2tog, put the yarn in front of the needle, sl next 3sts (6sts in total).

## Rows 403 - 409

K3, put the yarn in front of the needle, sl next 3sts. (image 14)

Cast off. (image 15, 16)

